

Licensed by Nintendo for play on the

(Nintendo)

Advanced Dungeons

NES-DS-USA

DRAGONSTRIKE

1

Printed in Japan

FCI

Thank you for purchasing our game, DragonStrike. For greater enjoyment, please read this instruction manual before you start.

Warning

- Make sure to disconnect the AC adapter from the outlet after: playing the game.
- 2 Do not get too close to the screen white you play the game.
- For your salely, take a 10 to 15 minute break every two hours.
- This is a high precision game. If should not be played or stored inplaces that are very hot of cold. Bo not hit us drop (1. Neverorsassemble II.
- 5 Avoid touching the connectors. Do boliget them wet or drify-Doing so may damage the game.
- 5 Do not crean with benzene, paint thinner, alpohal or other suchsolvents.

This official teal to You, asso, while that Norbithdo . This register it munantri in Jurrourbay to significant has approved the quality of Ministeria Arvin-Aintendo" to pay on the link for the see when having games and accessible hours." complete care of the bly with your Nintendo Enfortain most System. We Note that products are independently politication of the your most authorized process i bearing the Official Network Second Gost ...

Furnanke, Corr numericons infernalismal Inc. 150 Ear 57 Steel New York NY 10029 Gan a Holf to 1708; 959-0475 Same Part Carolina Standard Trade



Nintendo

Ristendo ació Nistemid entertainment Sistemi ació e sistemi Indumarko al VI. touta et America fim. FGLis a registeren Instructions of Fusional Communications Interruptional, Inc. AttivaNDED DUNGEONS & DRACOMS, AG KD, DRAGINI ANIand the TSB logic and traditiones on the million and used under transaction Strategic Stim value of in DiagonStruke in (1960), 1992 LSR, for a 1990, 1992 SSI, for, and construction Porn Canotra Inc. and 701

WARNING:

Do not use with front or rear projection TV

Do not use a front or rear projection television with your Aintendo Entertainment System " (NES) and NES games. Your projection television screen may be permanently damaged if video games with slahimary scenes of patterns are played on your projection television. Similar damage may been if you place a video game on hold or pause. If you use your projection television with NFS pames. Nintendo will not be liable for any damage. This situation is not caused by a detect in the NES of NES. games; other fixed or repetitive images may cause arm and amage to a projection relevation. Please contact your TV manufacturer for furthin information.

ADVISORY:

Read Before Using Your NES/Super NES

A very small portion of the population may experience epileptic services when viewing certain joints. of frashing lights or patterns that are commonly present in nur daily environment. These persons may experience seizures while watching some kinds of television pictures to playing certain video games. Players who have not had any previous seizuros may nonetheless have an undetected epilepinc. condition. We suggest that you consult your physician if you have an epilepito condition or if you experience any of the following symptoms while playing video games latered vision, muscle fwitching, other involuntary movements, loss of avareness of your surroundings, mental confusion and/or COPVHISIONS.

Table of Contents

3 DragonStrike Story

5 Getting Started

How to Start Choosing a Dragon Game Level

9 Operations

Explanation of the movement screen Control Pad

Accomplishing a mission and clearing the area Beware of obstacles Keep checking your dragon's health

14 Items

Hems which increase your abilities Special items

16 Game Over

Explanation of Game Over screen How to input a password



DragonStrike Story

It was dawn in the high mountains of Sancrisf Isle, but there would be no sun today. An oily blanket of clouds covered the sky as far as the eye could see. Storm winds gusted against the three figures standing there.

The weather chilled the new knight through his armor. As he carefully checked his armor, he looked up and watched his lord a moment. "Tonight we will toast our victories." said the youth, smilling as he saddled the 30 meter dragon.

The campaign went poorly. The Knights fought a losing battle and were oushed further and further back by the continued

deadly forces of the dragonarmies. Malevelent draconians and dragons invaded the lands of Ansalon. There was little strength left to stand against the terrible powers. The good dragons and their riders were the only hope for the people.

"You are a brave dragon. Take care of this one. Do you hear?" The Lord tapped the dragon on the head and stepped away slowly.

"Do not fear for me, Lord," the youth said firmly. The oragon leapt into the air, and stretched his great wings.

Getting Started

DragonStrike is a shooting game. Your mission is to free the Ansalon continent from the vile power by guiding one of the powerful good dragons. Nearly all of Ansalon Is now conquered by the terrible dragonarmies. Cunning strategies and brilliant tactics are required. Whether or not you make it to the final battle at Neraka, so that the forces of good will triumph, all depends on your skill.


How to start the game



To start the game, insert the game pak in your NES and turn on the power switch. Press the A button when the DragonStrike title screen appears. The AD&D® (ADVANCED DUNGEONS & DRAGONS®) credit acreen follows. Press the A button and the player selection screen will appear. Choose a 2 player game using the control pad to play with a friend; otherwise, choose a 1 player game and press the A button.

After you have completed a mission, a password will be displayed. If you want to continue from this screen, input the password (See page 16).

Choose a dragon



After the player selection screen, three dragons will be displayed. Refer to the following descriptions, and select one dragon using the control pad, then press the A button

Bronze dragon

His body color is bronze. Normally, Ire lives near large bodies of water. He has breath weapons of lightning that run straight and repulsion gas that weakens the fighting spirt of enemies.



S	(Speed):	Fast
A	(Armor Class):	Excellent
В	(Breath Weapons):	Poor -
H	(Health):	Fair
	A button:	Lightning
	B button:	Repulsion Ga

Silver dragon

S

в

He is a silver dragon, most loved by humanity and mentioned in many tales and legends. His breath weapons are paralyzing gas and the cone of cold.



(Speed):	Very fast	
(Armor Class)	Good	
(Breath Weapon	s): Good	
(Health):	Good	
A button:	Cone of Cold	
B button:	Paralyzing Gas	

Gold dragon

He is a very brave golden dragon and lives in the high mountains. His powerful breath weapons are cone of fire and chlorine gas.



S	(Speed);	Slow
A	(Armor Class):	Poor
в	(Breath Weapons):	Excellent
H	(Health):	Excellent
	A button:	Cone of Fire
	B Button	Chlorine Ga

Game Level

After selecting a dragon, choose the game level. The following three levels are available depending on the starting condition.

Easy Starts with full health for the dragon on the first mission.

Medium Starts with half health for the dragon on the second mission.

Hard Starts with the health at one third for the dragon on the third mission.

Once you have selected a level, the screen shows a map of Ansalon.

The flashing dots indicate the area where the game is rilayed.

 Press the A button and the mission description and password will be displayed.

Press the A button to start the game.

Operations

To complete a given mission, the player enters enemy territory guiding a dragon. The screen shows a proportional bar graph that indicates the health of your dragon in the upper left corner. Each attack you receive decreases your dragon's health points and when it reaches zero, your dragon falls and expires.


Explanation of the movement screen

Health points: When they reach zero, the dragon talls and pensites.

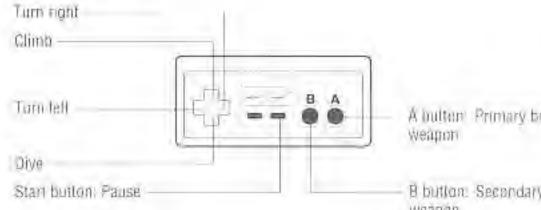
Dragon: Control your dragon with the control pad and the A or B button

Obstacles:

Depending on the type of obstacle, your dragon may be damaged when he collines with these.



Control Pad



A bulter Primary breath

B button: Secondary breath Weapon


Accomplishing a mission and clearing the area

When enemy forces find you, they will attack you and your dragon furiously. You have to stay alert when you fly; dive or climb when necessary; and destroy your opponents with breath weapons. Since your objective is to accomplish your given mission, you don't have to defeat all the enemies on the screen When the mission is accomplished, music will play. Go to the top of the screen, the next screen will appear.

11

Beware of obstacles

There are plenty of obstacles such as trees, walls, and buildings. When your dragon is flying near the ground, bumps into an obstacle and gets damaged, the dragon will automatically climb up to a high altitude. There are both high and low obstacles which may damage your dragon, so you should always be careful when you fly.



Keep checking your dragon's health

However powerful your dragon is, the power of his breath weapons decreases as he loses his health points. This affects his breath weapons in the following ways:

- 100% when health is 2/3 to full
- 70% when health is between 2/3 and 1/3
- 30% when health is less than 1/3. There are power-ups which can restore your dragon's health points.



Items

When you destroy an enemy dragon or their army base, sometimes an item appears on the screen. Move your dragon over to the item and collect it. There are two types of items. One permanently increases your dragon's ability. The other temporarily gives your dragon a special ability. If you fail to collect an item, it will disappear.

Items which increase your abilities

Wing Increases the dragon's speed. Blue Heart Increases the dragon's health a little

Blue Potion

Increases speed of dragon dramatically

Shield

Increases the dragon's armut

Red Potion

Increases the dragen's health more than the blue potion

Red Heart Gives the dragon full health

Special items

Diamond

Increases the preath power of the dragon until he is hit again.

Arrow

Protects the dragon from missile weapons while flashing yellow

Crystal Ball Protects the dragon while flashing blue. Amulet

Protects the dragen from breath weapons while trashing red.

White Potion

Protects the dragon from all types of weapons while flashing white

Game Over

When a player's dragon is defeated, the game automatically ends. You can continue the game, or input a password to start from a different position.

How to Input the Password

Use the control pad to select a letter from the table and press the A button. Use the B button to the "(arrow)" marks for correction. When you are finished, select "END" and press the A button. If an invalid password is entered, you will have to starl over. Be sure to note the password of each screen.

Explanation of the "Game Over" Screen

Player One	Continue You can start the same name you have just finishen
	The dragen's health returns to the level you initially selected
Continue	Password
Password	 Input the appropriate password. Then you can start a new game from any place you have finished.
Quit	Quit
2/6.4	 Returns to the title screen use 4 when you want to guil the game or restart.

Compliance with FCC Regulations

This equipment generates and uses radio frequency energy and if not installed and used properly, that is, in strict accordance with the manufacturer's. instructions, may cause interference to radio and television reception. It has been type tested and to comply with the limits for a Class B computing device in accordance with the specifications in Subpart J of Part 15 of FCC. Rules, which are designed to provide reasonable protection against such interference in a residential installation. However, there is no guarantee that interference will not occur in a particular installation. If this equipment does cause interference to radio or television reception, which can be determined by turning the equipment off and on, the user is encouraged to try to correct the interference by one or more of the following measures:

- Reorient the receiving antenna.
- Relocate the NES with respect to the receiver.
- Move the NES away from the receiver.
- · Plug the NES into a different outlet so that the NES and receiver are on different circuits.

If necessary, the user should consult the dealer or an experienced radio/television technician for additional suggestions. The user may find the following bookiet prepared by the Federal Communications Commission helpful:

"How to Identify and Resolve Radio-TV Interference Problems." This booklet is available from the U.S. Government Printing Office. Washington, D.C. 20402, Stock No. 004-000-00345-4

90-Day Limited Warranty FCI Game Paks

90-Day Limited Warranty:

Fujisankei Communications International, Inc. (FGI) warrants to the original consumer purchaser that this FCI Game Cartridge shall be free from defects in material and workmanship for a period of 90 days from date of purchase. If defect covered by this warranty occurs during this 90-day warranty period, FCI will repair or replace the cartridge, at its option, free of charge. Replacement of the cartridge, free of charge, to the original purchaser (except for the cost of returning the game cartridge) is the full extent of our liability.

To receive this warranty service return the detective cartridge along with a dated proof of purchase and your name and address to an authorized FCI dealer or directly to FCI:

Fujisankei Communications International, Inc. 150 East 52 Street, New York, N.Y. 10022 Attention: Fletums Department (212) 753-8100

This warranty shall not apply if the cartridge has been damaged by negligence, accident, unreasonable use, modification, tampering, or by other unrelated causes to defective materials or workmanship.

Warranty Limitations:

ANY APPLICABLE IMPLIED WARRANTIES, INCLUDING WARRANTIES OF MERCHANTABILITY AND FITNESS FOR A PARTICULAR PURPOSE, ARE HEREBY LIMITED TO NINETY DAYS FROM THE DATE OF PURCHASE AND ARE SUBJECT TO THE CONDITIONS SET FORTH HEREIN. IN NO EVENT SHALL FCI BE LIABLE FOR CONSEQUENTIAL OR INCIDENTAL DAMAGES RESULTING FROM THE BREACH OF ANY EXPRESS OR IMPLIED WARRANTIES.

The Provisions of this warranty are valid in the United States only. Some states do not allow limitations on now long an implied warranty lasts or exclusion of consequential or incidental damages, so the above limitations and exclusion may not apply to you. This warranty gives you specific legal rights, and you may also have other rights which vary from state to state.

19

FCI Games

If you enjoyed DragonStrike, try these other exciting games from FCI!

For NESTM

AD&D Pool of Radiance AD&D "Heroes of the Lance AD&D" Hillsfat Ultima" Quest of the Avatar" Ultima" Warriors of Destiny" The Bard's Tale

For Game BoyTM

Boxxle II Ultima® Runes of Virtue " Out of Gas Look for Ultima® The False Prophet for SNES" corning soon!